## **DEFENDER**

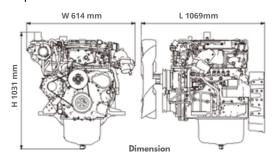
## **Diesel Engine Specification**

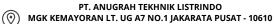
## 4DEF 2.5 TDI-60


ENGINE SPECIFICATION	
Brand	Defender
Engine Model	4DEF2.5TDI-D60
Max.Power ( KW )	66
Aux.Power ( KW )	47
Speed ( RPM )	3000
Air Intake Type	Turbo with cooling
Cooling System	Water cooled
No. Of Cylinder	4
Cylinder Bore x Stroke ( mm )	90 x 102
Displacement ( L )	2.585
Voltage ( V )	12 Volt
Net Weight ( KG )	+/- 245
Dimension ( mm )	765 x 620 x 765
DC Control Panel include	- Key Stater - Emergency Stop - Digital Parameter (Voltage, Oil Pressure, Temperarture, and Hour Meter)

## Diesel Engine Model 4DEF 2.5TDI-D60

The Diesel Engine 4DEF2.5TDI-D60 is designed for superior performance and safety. The 90 x 102 mm bore and stroke contribute to its robust power delivery and fuel efficiency. With auxiliary power generation at 47 kW at 3000 RPM, it offers versatility for various additional applications. The engine's impressive maximum power of 66 kW at 3000 RPM highlights its capability to handle demanding tasks. The compact dimensions (765 x 620 x 765 mm ) make it suitable for seamless integration into a variety of vehicles or industrial applications, providing a powerful and compliant solution.







Performance Curva

